Portfolio Compass



August 21, 2012

The Portfolio Compass provides a snapshot of LPL Financial Research's views on Equity & Alternative Asset Classes, the Equity Sectors, and Fixed Income. This biweekly publication illustrates our current views and will change as needed over a 3- to 12-month time horizon.

Reading the Portfolio Compass

Fundamental, technical, and valuation characteristics for each category are shown by colored squares.

Negative, neutral, or positive views are illustrated by a solid black bar positioned over the color scale, while an outlined black bar with an arrow indicates change and shows the previous view.

Rationales for our views are provided beneath each category.

Navigating the Markets

Compass Changes

No changes.

Investment Takeaways

- The S&P 500 has returned 14% this year (as of August 21, 2012), just above the high end of our forecast range for the year view as discussed in our 2012 Mid-Year Outlook. Our near-term stock market view remains cautious.
- Within equities, we favor Growth over Value, and the business-spending driven Technology and Industrials sectors over defensive sectors and Financials. Small Caps and Technology are top performers so far in August, as market leadership has shifted toward more cyclical, higher beta areas of the market.
- Prospects for more policy action in Europe have fueled a rebound in Large Foreign, based on the MSCI EAFE Index, since late July.
- We continue to favor economically sensitive fixed income sectors and their higher yields in general over interest rate sensitive sectors such as Treasuries. As Europe's problems linger, our near-term view of economically sensitive fixed income, such as high-yield bonds, has become a bit more cautious.
- Our positive view of Agriculture Commodities reflects adverse U.S.
 weather and favorable seasonality. We continue to favor Precious Metals on prospects for more monetary stimulus.
- The S&P 500 is testing multi-year highs near 1420. A sustained close above 1420 would establish a bullish intermediate-term price objective at 1460. If resistance holds, a price move below 1391 would establish a bearish price objective at 1360.

Broad Asset Class Views

LPL Financial Research's views on stocks, bonds, cash, and alternatives are illustrated below. The positions of negative, neutral, or positive are indicated by the solid black compass needle, while an outlined needle shows a previous view.

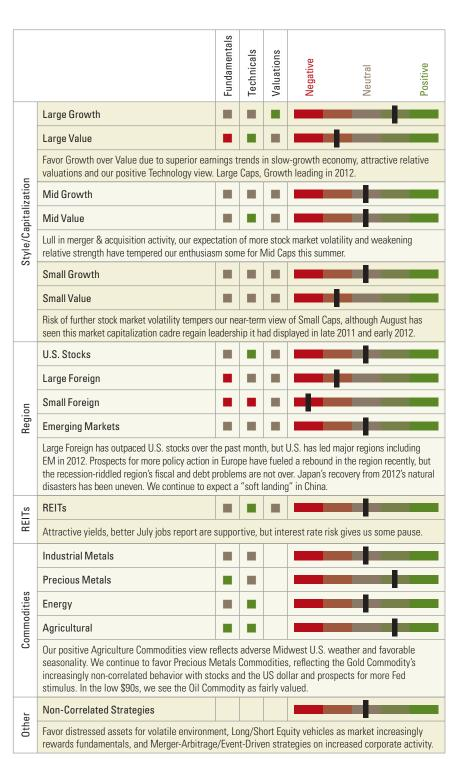




Equity & Alternative Asset Classes

Favor Precious Metals and Agriculture Commodities, Maintain Slightly Cautious Stock Market View

- The S&P 500 has returned 14% this year (as of August 21, 2012), slightly above the high end of our forecast range for the year as discussed in our 2012 Mid-Year Outlook. Our near-term stock market view remains cautious.
- Small Caps have outpaced their Mid and Large counterparts during August, as market leadership has shifted toward higher beta areas of the market as the Russell 3000 has gained 3% for the month. We have a slight preference for Mid and Large over Small, but our views are generally balanced across capitalization.
- We continue to favor Growth due to its tendency to outperform in the middle of a market cycle and due to our preference for Technology, the biggest Growth sector, over Financials, the biggest Value sector. Value has outperformed Growth slightly during August, while Growth still leads year-to-date, based on the Russell 3000 Indexes.
- Prospects for more policy action in Europe have fueled a rebound in the MSCI EAFE Index, the Large Foreign (developed) benchmark, although international developed market equities are still well behind their U.S. counterparts this year. Europe rebounded strongly following comments from European Central Bank (ECB) chief Mario Draghi in defense of the euro in late July. Our Large Foreign view remains negative amid recessionary conditions in Europe while the region's fiscal and debt problems remain largely unresolved.
- Our positive Agriculture Commodities view reflects adverse Midwest U.S. weather and favorable seasonality. Our Precious Metals view reflects the potential for more Federal Reserve (Fed) stimulus this fall.



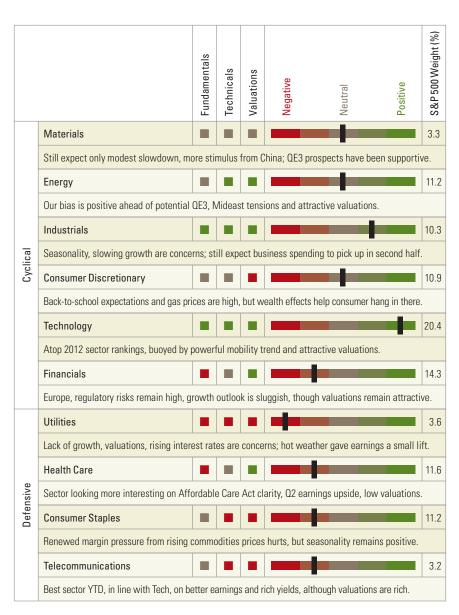
Real Estate/REITs may result in potential illiquidity and there is no assurance the objectives of the program will be attained. The fast price swings of commodities will result in significant volatility in an investor's holdings. International and emerging markets involve special risks such as currency fluctuation and political instability. The price of small and mid-cap stocks are generally more volatile than large cap stocks. Value investments can perform differently from the market as a whole. They can remain undervalued by the market for long periods of time. Precious metal investing is subject to substantial fluctuation and potential for loss. These securities may not be suitable for all investors and should be considered as an investment for the risk capital portion of the investor's portfolio. The strategies employed in the management of alternative investments may accelerate the velocity of potential losses. Stock investing may involve risk including loss of principal.

LPL Financial Member FINRA/SIPC Page 2 of 7

Equity Sectors

Technology Leading in August as Cyclical Sectors Begin To Reassert Themselves

- We continue to favor cyclical sectors in general, which we find attractively valued relative to the overall market and defensive sectors. Cyclical sectors are performing much better than their defensive counterparts so far in August, as no defensive sector has gained more than a half percent this month, while all six economically sensitive sectors have advanced 3.5% or more (as of August 21).
- Our Technology view remains positive.
 Technology has led S&P sectors in August and has tied Telecom as the top-performing sector in 2012 with a 21% return year-to-date.
- The recent soft patch of economic data and seasonal considerations did cause us to temper our still-positive Industrials view earlier this summer, though we continue to expect a pickup in business spending later this year and only a modest slowdown and more stimulative monetary policy from China.
- Resource sectors have rebounded this month amid surging oil prices, prospects for more stimulus from the Fed, and optimism surrounding potential policy actions in Europe. Our Energy sector view is biased to the positive side.
- We continue to under-emphasize defensive sectors but remain watchful for a potential stock market pullback in which these sectors would likely outperform.



^{*} For more detailed information, please refer to the quarterly Sector Strategy publication.

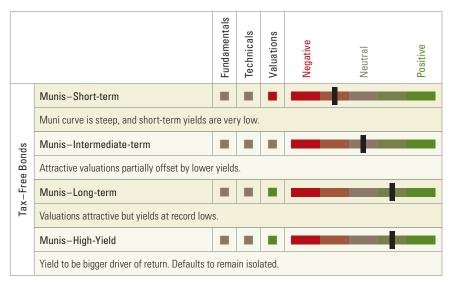
Because of their narrow focus, sector investing will be subject to greater volatility than investing more broadly across many sectors and companies.

Fixed Income

Favor Economically Sensitive Sectors To Help Take Advantage of Higher Yields

- A sluggish economy, lingering European debt problems, upcoming election and policy uncertainty, and a Fed on hold augur for a stable rate environment and favor intermediate bonds, which possess a substantial yield advantage relative to short-term bonds.
- Municipal bond valuations remain attractive, and light supply through August is a positive.





continued on next page

All bonds are subject to market and interest rate risk if sold prior to maturity. Bond values will decline as interest rates rise and are subject to availably and change in price. High yield/junk bonds are not investment grade securities, involve substantial risks and generally should be part of the diversified portfolio of sophisticated investors. Municipal interest income may be subject to the alternative minimum tax. Federally tax-free but other state and local taxes may apply. Corporate bonds are considered higher risk than government bonds but normally offer a higher yield and are subject to market, interest rate and credit risk as well as additional risks based on the quality of issuer coupon rate, price, yield, maturity and redemption features.


LPL Financial Member FINRA/SIPC Page 4 of 7



Fixed Income (CONT.)

Favor Economically Sensitive Sectors To Help Take Advantage of Higher Yields

- European concerns, including Spain and its banking system, continue to keep Treasury prices range-bound with yields near record lows.
- Economic growth is likely to be sluggish but remain positive, which provides a favorable backdrop for more economically sensitive bonds such as corporate bonds.
- Higher yielding, fundamentally sound segments of the bond market become more attractive with Treasury yields near record lows.
- Among government-related sectors, we prefer mortgage-backed securities, given their yield advantage, a favorable supplydemand backdrop, and potential to be included in future purchases.



All bonds are subject to market and interest rate risk if sold prior to maturity. Bond values will decline as interest rates rise and are subject to availably and change in price. High yield/junk bonds are not investment grade securities, involve substantial risks and generally should be part of the diversified portfolio of sophisticated investors. Mortgage Backed Securities are subject to credit, default risk, prepayment risk that acts much like call risk when you get your principal back sooner than the stated maturity, extension risk, the opposite of prepayment risk, and interest rate risk. International and emerging market investing involves risks such as currency fluctuation and political instability and may not be suitable for all investors.

Bank loans are loans issued by below investment grade companies for short term funding purposes with higher yield than short-term debt and involve risk. Treasury inflation-protected securities (TIPS) help eliminate inflation risk to your portfolio as the principal is adjusted semiannually for inflation based on the Consumer Price Index - while providing a real rate of return guaranteed by the U.S. Government. Corporate bonds are considered higher risk than government bonds but normally offer a higher yield and are subject to market, interest rate and credit risk as well as additional risks based on the quality of issuer coupon rate, price, yield, maturity and redemption features. Foreign Bonds — Hedged: Non-U.S. fixed income securities normally denominated in major foreign currencies.

LPL Financial Member FINRA/SIPC Page 5 of 7

DEFINITIONS:

EQUITY AND ALTERNATIVES ASSET CLASSES

Large Growth: Stocks in the top 70% of the capitalization of the U.S. equity market are defined as Large Cap. Growth is defined based on fast growth (high growth rates for earnings, sales, book value, and cash flow) and high valuations (high price ratios and low dividend yields).

Large Value: Stocks in the top 70% of the capitalization of the U.S. equity market are defined as Large Cap. Value is defined based on low valuations (low price ratios and high dividend yields) and slow growth (low growth rates for earnings, sales, book value, and cash flow).

Mid Growth: The U.S. mid-cap range for market capitalization typically falls between \$1 billion and \$8 billion and represents 20% of the total capitalization of the U.S. equity market. Growth is defined based on fast growth (high growth rates for earnings, sales, book value, and cash flow) and high valuations (high price ratios and low dividend yields).

Mid Value: The U.S. Mid Cap range for market capitalization typically falls between \$1 billion and \$8 billion and represents 20% of the total capitalization of the U.S. equity market. Value is defined based on low valuations (low price ratios and high dividend yields) and slow growth (low growth rates for earnings, sales, book value, and cash flow).

Small Growth: Stocks in the bottom 10% of the capitalization of the U.S. equity market are defined as Small Cap. Growth is defined based on fast growth (high growth rates for earnings, sales, book value, and cash flow) and high valuations (high price ratios and low dividend yields).

Small Value: Stocks in the bottom 10% of the capitalization of the U.S. equity market are defined as Small Cap. Value is defined based on low valuations (low price ratios and high dividend yields) and slow growth (low growth rates for earnings, sales, book value, and cash flow).

U.S. Stocks: Stock of companies domiciled in the U.S.

Large Foreign: Large-cap foreign stocks have market capitalizations greater than \$5 billion. The majority of the holdings in the large foreign category are in the MSCI EAFE Index.

Small Foreign: Small-cap foreign stocks typically have market capitalizations of \$250M to \$1B. The majority of the holdings in the small foreign category are in the MSCI Small Cap EAFE Index.

Emerging Markets: Stocks of a single developing country or a grouping of developing countries. For the most part, these countries are in Eastern Europe, Africa, the Middle East, Latin America, the Far East and Asia.

REITs: REITs are companies that develop and manage real-estate properties. There are several different types of REITs, including apartment, factory-outlet, health-care, hotel, industrial, mortgage, office, and shopping center REITs. This would also include real-estate operating companies.

Commodities – Industrial Metals: Stocks in companies that mine base metals such as copper, aluminum and iron ore. Also included are the actual metals themselves. Industrial metals companies are typically based in North America, Australia, or South Africa.

Commodities - Precious Metals: Stocks of companies that do gold- silver-, platinum-, and base-metal-mining. Precious-metals companies are typically based in North America, Australia, or South Africa.

Commodities – Energy: Stocks of companies that focus on integrated energy, oil & gas services, oil & gas exploration and equipment. Public energy companies are typically based in North America, Europe, the UK, and Latin America.

Merger Arbitrage is a hedge fund strategy in which the stocks of two merging companies are simultaneously bought and sold to create a riskless profit. A merger arbitrageur looks at the risk that the merger deal will not close on time, or at all. Because of this slight uncertainty, the target company's stock will typically sell at a discount to the price that the combined company will have when the merger is closed. This discrepancy is the arbitrageur's profit.

EQUITY SECTORS

Materials: Companies that engage in a wide range of commodity-related manufacturing. Included in this sector are companies that manufacture chemicals, construction materials, glass, paper, forest products and related packaging products, metals, minerals and mining companies, including producers of steel.

Energy: Companies whose businesses are dominated by either of the following activities: The construction or provision of oil rigs, drilling equipment and other energy-related service and equipment, including seismic data collection or the exploration, production, marketing, refining and/or transportation of oil and gas products, coal and consumable fuels.

Industrials: Companies whose businesses: Manufacture and distribute capital goods, including aerospace and defense, construction, engineering and building products, electrical equipment and industrial machinery; provide commercial services and supplies, including printing, employment, environmental and office services; provide transportation services, including airlines, couriers, marine, road and rail, and transportation infrastructure.

Consumer Discretionary: Companies that tend to be the most sensitive to economic cycles. Its manufacturing segment includes automotive, household durable goods, textiles and apparel, and leisure equipment. The service segment includes hotels, restaurants and other leisure facilities, media production and services, consumer retailing and services and education services.

Technology: Companies that primarily develop software in various fields such as the Internet, applications, systems and/or database management and companies that provide information technology consulting and services. Technology hardware & equipment include manufacturers and distributors of communications equipment, computers and peripherals, electronic equipment and related instruments, and semiconductor equipment and products.

Financials: Companies involved in activities such as banking, consumer finance, investment banking and brokerage, asset management, insurance and investment, and real estate, including REITs.

Utilities: Companies considered electric, gas or water utilities, or companies that operate as independent producers and/or distributors of power.

Healthcare: Companies in two main industry groups: Healthcare equipment and supplies or companies that provide healthcare-related services, including distributors of healthcare products, providers of basic healthcare services, and owners and operators of healthcare facilities and organizations or companies primarily involved in the research, development, production and marketing of pharmaceuticals and biotechnology products.

Consumer Staples: Companies whose businesses are less sensitive to economic cycles. It includes manufacturers and distributors of food, beverages and tobacco, and producers of non-durable household goods and personal products. It also includes food and drug retailing companies.

Telecommunications: Companies that provide communications services primarily through a fixed line, cellular, wireless, high bandwidth and/or fiber-optic cable network.

FIXED INCOME

Credit Quality: An individual bond's credit rating is determined by private independent rating agencies such as Standard & Poor's, Moody's and Fitch. Their credit quality designations range from high ('AAA' to 'AA') to medium ('A' to 'BBB') to low ('BB', 'B', 'CCC', 'CC' to 'C').

Duration: A measure of the sensitivity of the price (the value of principal) of a fixed-income investment to a change in interest rates. Duration is expressed as a number of years. Rising interest rates mean falling bond prices, while declining interest rates mean rising bond prices. The bigger the duration number, the greater the interest-rate risk or reward for bond prices.

LPL Financial Member FINRA/SIPC Page 6 of 7



Munis — Short-term: Bonds issued by various state and local governments to fund public projects. The income from these bonds is generally free from federal taxes. These bonds generally have maturities of less than three years.

Munis — Intermediate: Bonds issued by various state and local governments to fund public projects. The income from these bonds is generally free from federal taxes. These bonds generally have maturities of between 3 and 10 years.

Munis – Long-term: Bonds issued by various state and local governments to fund public projects. The income from these bonds is generally free from federal taxes. These bonds generally have maturities of more than 10 years.

Munis — High Yield: Bonds issued by various state and local governments to fund public projects. The income from these bonds is generally free from federal taxes. These bonds generally offer higher yields than other types of bonds, but they are also more vulnerable to economic and credit risk. These bonds are rated BB+ and below.

Treasuries: A marketable, fixed-interest U.S. government debt security. Treasury bonds make interest payments semi-annually and the income that holders receive is only taxed at the federal level.

TIPS (Treasury Inflation Protected Securities): A special type of Treasury note or bond that offers protection from inflation. Like other Treasuries, an inflation-indexed security pays interest every six months and pays the principal when the security matures. The difference is that the underlying principal is automatically adjusted for inflation as measured by the consumer price index (CPI).

Mortgage-Backed Securities: A type of asset-backed security that is secured by a mortgage or collection of mortgages. These securities must also be grouped in one of the top two ratings as determined by a accredited credit rating agency, and usually pay periodic payments that are similar to coupon payments. Furthermore, the mortgage must have originated from a regulated and authorized financial institution.

Investment-Grade Corporates: Securities issued by corporations with a credit ratning of BBB- or higher. Bond rating firms, such as Standard & Poor's, use different designations consisting of upper- and lower-case letters 'A' and 'B' to identify a bond's investment grade credit quality rating, 'AAA' and 'AA' (high credit quality) and 'A' and 'BBB' (medium credit quality) are considered investment grade.

Preferred Stocks: A class of ownership in a corporation that has a higher claim on the assets and earnings than common stock. Preferred stock generally has a dividend that must be paid out before dividends to common stockholders and the shares usually do not have voting rights.

High-Yield Corporates: Securities issued by corporations with a credit rating of BB+ and below. These bonds generally offer higher yields than investment grade bonds, but they are also more vulnerable to economic and credit risk.

Bank Loans: In exchange for their credit risk, these floating-rate bank loans offer interest payments that typically float above a common short-term benchmark such as the London interbank offered rate, or LIBOR.

Foreign Bonds - Hedged: Non-U.S. fixed income securities generally from investment grade issuers in developed countries, with hedged currency exposure.

Foreign Bonds – Unhedged: Non-U.S. fixed income securities normally denominated in major foreign currencies.

Emerging Market Debt: The debt of sovereigns, agencies, local issues, and corporations of emerging markets countries and subject to currency risk.

IMPORTANT DISCLOSURES

The opinions voiced in this material are for general information only and are not intended to provide or be construed as providing specific investment advice or recommendations for any individual. To determine which investments may be appropriate for you, consult your financial advisor prior to investing. All performance referenced is historical and is no guarantee of future results. All indexes are unmanaged and cannot be invested into directly.

Past performance is no guarantee of future results.

Long positions may decline as short positions rise, thereby accelerating potential losses to the investor.

Stock investing involves risk including loss of principal.

The Standard & Poor's 500 Index is a capitalization-weighted index of 500 stocks designed to measure performance of the broad domestic economy through changes in the aggregate market value of 500 stocks representing all major industries.

MSCI EAFE is made up of approximately 1,045 equity securities issued by companies located in 19 countries and listed on the stock exchanges of Europe, Australia, and the Far East. All values are expressed in U.S. dollars. All values are expressed in US dollars. Past performance is no guarantee of future results.

The Russell 1000 Index consists of the 1,000 largest securities in the Russell 3000 Index, which represents 90% of the total market capitalization of the Russell 3000 Index. It is a large-cap, market oriented index and is highly correlated with the S&P 500 Index.

The Russell 3000 Index measures the performance of the 3,000 largest U.S. companies based on total market capitalization, which represents approximately 98% of the investable U.S. equity market. As of the latest reconstitution, the average market capitalization was approximately \$4 billion; the median market capitalization was approximately \$700 million. The index had a total market capitalization range of approximately \$309 billion to \$128 million.

This research material has been prepared by LPL Financial.

To the extent you are receiving investment advice from a separately registered independent investment advisor, please note that LPL Financial is not an affiliate of and makes no representation with respect to such entity.

Not FDIC or NCUA/NCUSIF Insured | No Bank or Credit Union Guarantee | May Lose Value | Not Guaranteed by any Government Agency | Not a Bank/Credit Union Deposit

